







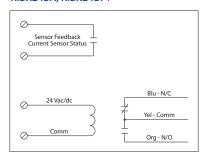


RELAY & AC CURRENT SWITCH COMBOS

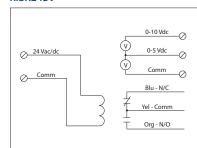
RIBX24 Series

Enclosed 20 Amp Relay/AC Sensor Combinations, with 24 Vac/dc Coil

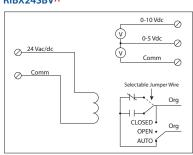
RIBX24BA, RIBX24BF+



RIBX24BV^



RIBX24SBV^



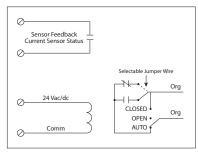








RIBX24SBA, RIBX24SBF+



SPECIFICATIONS

FUNCTIONAL DEVICES CERTIFIED FOR USE WITH ECMs

Expected Relay Life: 10 million cycles minimum mechanical

Operating Temperature: -30 to 140° F Humidity Range: 5 to 95% (noncondensing)

Operate Time: 20ms

Relay Status: Red LED On = Activated

Dimensions: 4.00" x 4.00" x 1.80" with .50" NPT Nipple

Wire Length: 16", 600V Rated

Approvals: UL Listed, UL916, UL864, C-UL

California State Fire Marshal

Housing Rating: UL Accepted for Use in Plenum, NEMA 1

Gold Flash: No

Coil Current:

50 mA @ 18 Vac 83 mA @ 24 Vac

33 mA @ 22 Vdc 35 mA @ 24 Vdc

47 mA @ 30 Vdc

Coil Voltage Input:

24 Vac/dc; 50-60 Hz Drop Out = 3 Vac / 3.8 VdcPull In = 18 Vac / 22 Vdc

Sensor Contact: +

• When current sensor status is off (open), leakage <30 uA @ 30Vac/dc

• When current sensor status is on (closed), voltage drop

<.3 Vac/dc @ .1 Amp < 1.6 Vac/dc @ .4 Amp

Sensor Feedback Output: ^

• Voltage output is proportional to current sensor range.

• Min. Input Impedance = 30K ohms

• Accuracy +/- 1% full scale

• Vripple < 10m Vac

RIBX24 SERIES SELECTION GUIDE								
Model#	Sensing Range	Type *	Threshold	Sensor Output	Resistive	Override Switch	Contact Ratings	Notes
RIBX24BF ECMS	.50-20 Amps	Internal w/ contact status	Fixed, .50 Amp	Solid State Contact 30 Vac/dc, 0.4 Amp	20 Amp	No	20 Amp Resistive @ 277 Vac 20 Amp Ballast @ 277 Vac 16 Amp Electronic Ballast @ 277 Vac (N/O) 10 Amp Tungsten @ 120 Vac (N/O) 1,110 VA Pilot Duty @ 277 Vac 770 VA Pilot Duty @ 120 Vac 240 Watt Tungsten @ 120 Vac (N/C) 2 HP @ 277 Vac 1 HP @ 120 Vac	
RIBX24BA ECMS	.50-20 Amps	Internal w/ contact status	Adjustable	Solid State Contact 30 Vac/dc, 0.4 Amp	20 Amp	No		
RIBX24BV	0-20 Amps	Internal w/ voltage output	Analog	0-5 Vdc 0-10 Vdc	20 Amp	No		
RIBX24SBF EGM	.50-20 Amps	Internal w/ contact status	Fixed, .50 Amp	Solid State Contact 30 Vac/dc, 0.4 Amp	20 Amp	Yes	20 Amp Ballast @ 277 Vac (N/O) 10 Amp Ballast @ 277 Vac (N/C)	Normally Open or Normally Closed selected by yellow jumper wire
RIBX24SBA ECN	.50-20 Amps	Internal w/ contact status	Adjustable	Solid State Contact 30 Vac/dc, 0.4 Amp	20 Amp	Yes		
RIBX24SBV	0-20 Amps	Internal w/ voltage output	Analog	0-5 Vdc 0-10 Vdc	20 Amp	Yes		