# **DIRECT COUPLED ACTUATORS FAIL-SAFE**

**GK SERIES** 

### **DESCRIPTION**

The Belimo GK Series fail-safe actuators provide 360 in-lb of torque for operation of dampers up to approximately 90 square feet. The direction of rotation is reversible, the failsafe position is adjustable and a manual override button is standard. Add-on field mount auxiliary switches and feedback potentiometers are available.

#### **FEATURES**

- · Fail-safe operation upon power loss for positive damper or valve positioning
- · 360 in-lb is more power than spring return models
- LED Status Indication
- Visible position indicator



5 to 95% RH









### **COMMON SPECIFICATIONS**

**Supply Voltage** 24 VAC ±20% 50/60 Hz

**Control Signal** Two-position, floating, Proportional

2-10 VDC, 4-20 mA

**Operating Humidity Approvals** 

UL, CE, cUL Warranty 5 years

INDIVIDUAL SPECIFICATIONS								
MODEL	TORQUE	SUPPLY VA	CONTROL SIGNAL	FEEDBACK	AUXILIARY	DRIVE TIME		
GKB24-3	360 in-lb (40 Nm)	21 VA	On/Off or Floating	None	S1A or S2A (optional)	150 seconds		
GKB24-3-T N4	360 in-lb (40 Nm)	21 VA	On/Off or Floating	None	S1A or S2A (optional)	150 seconds		
GKB24-3-T N4H	360 in-lb (40 Nm)	42 VA	On/Off or Floating	None	S1A or S2A (optional)	150 seconds		
GKB24-MFT-T N4H	360 in-lb (40 Nm)	42 VA	Proportional (2 to 10 VDC default)	Variable (2 to 10 VDC default)	S1A or S2A (optional)	90 to 150 seconds		
GKB24-SR	360 in-lb (40 Nm)	21 VA	Proportional 2 to 10 VDC (4 to 20 mA)	2 to 10 VDC	S1A or S2A (optional)	150 seconds		
GKB24-SR-T N4	360 in-lb (40 Nm)	21 VA	Proportional 2 to 10 VDC (4 to 20 mA)	2 to 10 VDC	S1A or S2A (optional)	150 seconds		
GKB24-SR-T N4H	360 in-lb (40 Nm)	42 VA	Proportional 2 to 10 VDC (4 to 20 mA)	2 to 10 VDC	S1A or S2A (optional)	150 seconds		

ADDITIONAL SELECTION AVAILABLE ON KELE.COM

# **ACTUATORS & DAMPERS**

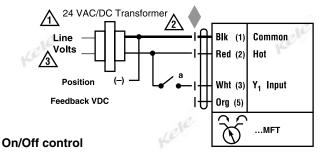
# **DIRECT COUPLED ACTUATORS FAIL-SAFE**

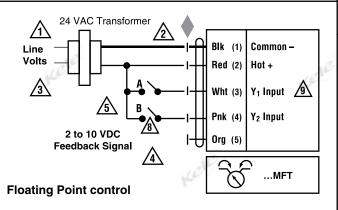


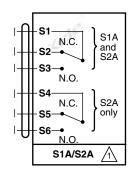


#### **WIRING**

#### GKB-24-3 / GKX24-3 SERIES (Includes Nema 4)



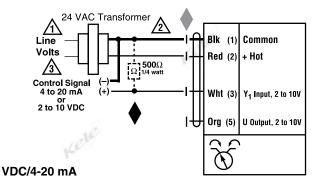




Meets cULus and CSA requirements without the need of an electrical ground connection.

S1A/S2A for GK and NK Motors (add-on auxiliary functions) SPDT 3A (0.5A inductive) @ 250 VAC

#### GKB-24-SR / GKX24-SR-T SERIES (Includes Nema 4)



#### **INSTALLATION NOTES**

- Provide overload protection and disconnect as required.
- CAUTION EQUIPMENT DAMAGE! Actuators may be connected in parallel if not mechanically mounted to the same shaft. Power consumption and input impedance must be observed.
- Actuators may also be powered by 24 VDC.
- Position feedback cannot be used with Triac sink controller. The actuator internal common reference is not compatible.
- Control signal may be pulsed from either the Hot (source) or the Common (sink) 24 VAC line.
- (8) Contact closures A & B also can be triacs. A & B should both be closed for triac source and open for triac sink.
- For triac sink the common connection from the actuator must be connected to the hot connection of the controller.

#### **APPLICATION NOTES**



Meets UL requirements without the need for an electrical ground connection.



The ZG-R01 500 $\Omega$  resistor may be used.



#### WARNING: LIVE ELECTRICAL COMPONENTS

During installation, testing, servicing and troubleshooting of this product, it may be necessary to work with live electrical components. Have a qualified licensed electrician or other individual who has been properly trained in handling live electrical components perform these tasks. Failure to follow all electrical safety precautions when exposed to live electrical components could result in death or serious injury.

September 2016



# **ACTUATORS & DAMPERS**

## **DIRECT COUPLED ACTUATORS FAIL-SAFE**

**GK SERIES** 

DIMENSIONS										
MODEL	TORQUE	DIMENSIONS	MAXIMUM SHAFT DIAMETER	MINIMUM SHAFT LENGTH	ENCLOSURE RATING	WEIGHT				
GKB24-3	360 in-lb (40 Nm)	3.4"H x 4.5"W x 8.3"L (8.6 x 11.43 x 21.08 cm)	1.05" (2.7 cm)	1.75" (4.5 cm)	NEMA 2	3.85 lb (1.75 kg)				
GKB24-3-T N4	360 in-lb (40 Nm)	12.99"H x 6.77"W x 6.42"L (33 x 17.2 x 16.3 cm)	1.05" (2.7 cm)	1.75" (4.5 cm)	NEMA 4	8.95 lb (4.05 kg)				
GKB24-3-T N4H	360 in-lb (40 Nm)	12.99"H x 6.77"W x 6.42"L (33 x 17.2 x 16.3 cm)	1.05" (2.7 cm)	1.75" (4.5 cm)	NEMA 4	9.45 lb (4.3 kg)				
GKB24-MFT-T N4H	360 in-lb (40 Nm)	12.99"H x 6.77"W x 6.42"L (33 x 17.2 x 16.3 cm)	1.05" (2.7 cm)	1.75" (4.5 cm)	NEMA 2	3.85 lb (1.75 kg)				
GKB24-SR	360 in-lb (40 Nm)	3.4"H x 4.5"W x 8.3"L (8.6 x 11.43 x 21.08 cm)	1.05" (2.7 cm)	1.75" (4.5 cm)	NEMA 2	3.85 lb (1.75 kg)				
GKB24-SR-T N4	360 in-lb (40 Nm)	12.99"H x 6.77"W x 6.42"L (33 x 17.2 x 16.3 cm)	1.05" (2.7 cm)	1.75" (4.5 cm)	NEMA 4	8.95 lb (4.05 kg)				
GKB24-SR-T N4H	360 in-lb (40 Nm)	12.99"H x 6.77"W x 6.42"L (33 x 17.2 x 16.3 cm)	1.05" (2.7 cm)	1.75" (4.5 cm)	NEMA 4	9.45 lb (4.3 kg)				

#### ORDERING INFORMATION

**DESCRIPTION MODEL** 

**GKB24-3** Electronic fail-safe 360 in-lb 24 VAC/VDC on-off or floating control GKB24-3-T N4 Electronic fail-safe 360 in-lb 24 VAC/VDC on-off or floating control Nema 4 Electronic fail-safe 360 in-lb 24 VAC/VDC on-off or floating control Nema 4 w/heater GKB24-3-T N4H GKB24-MFT-T N4H Electronic fail-safe 360 in-lb 24 VAC/VDC MFT proportional control Nema 4 w/heater

GKB24-SR Electronic fail-safe 360 in-lb 24 VAC/VDC 2-10VDC proportional control GKB24-SR-T N4 Electronic fail-safe 360 in-lb 24 VAC/VDC 2-10VDC proportional control Nema 4 Electronic fail-safe 360 in-lb 24 VAC/VDC 2-10VDC proportional control Nema 4 w/heater GKB24-SR-T N4H

**NOTES:** 1) For custom options replace "B" with "X" in the model number.

2) Choice of 10' or 16' cable with conduit connector.

3) 3' right angle cables for -3 models only.

4) Factory programming for run time, control signal, feedback.

#### **ACCESSORIES**

K-GM20 0.75" (1.91 cm) shaft clamp P370 Shaft mount auxilliary switch

Optional SPDT auxiliary switch for LM, NM, AM, GM, GK, NK S1A Optional 2X SPDT auxiliary switch for LM, NM, AM, GM, GK, NK S<sub>2</sub>A ZG-102 Tandem actuator mounting bracket for AF/AFB/GMB actuators

ZG-GMA Crank arm adapter kit

ZS-100 Galvanized weather shield for Belimo AFB/NFB/LF/TF/GMB/AMB/NMB/LMB ZS-150 Polycarbonate weather shield for Belimo AFB/NFB/LF/TF/GMB/AMB/NMB/LMB

ZS-260 Explosion proof housing

September 2016